Vame	Date

# Vocabulary

- A. Write the word that completes each sentence.
- I. A word that means "streets" is
- 2. I invited my \_\_\_\_\_ to a party.
- 3. That is a \_\_\_\_\_ question. Even my little brother can answer it.
- **4.** I like strawberries \_\_\_\_\_ much.
- **5.** I use the computer to write an to my grandma.
- B. Write the letters in the correct order to make a word.
- **6.** refisdn \_\_\_\_\_
- **7.** robad \_\_\_\_\_
- **8.** telert \_\_\_\_\_

friends

roads

very

letter

**Story Words** 

simple

email

board

# **Phonics**

A. Write *ai* or *ay* to complete each word.

Ι.



tr \_\_\_\_\_ n

2.



pl \_\_\_\_\_

3.



sn \_\_\_\_

4.



r\_\_\_\_r

B. Write th or ch to complete each word.

5.



\_\_\_\_ ree

6.



pea \_\_\_\_

**7.** 



ba \_\_\_\_\_

8.



\_\_\_\_ alk



# Think It Over



Reread to tell about the sic.,

A long time ago, we drove on roads that had a

bumps. A horse led the way. We

'area which we used a stick and a rope to tell the horse which way to go. We pulled the rope to say, "Stop!"

- A. Answer the questions.
- I. How were roads in the past?


2. How did the horse know which way to go?

3. Why do you think the roads were full of rocks and bumps?

B. Complete the KWL Chart. In the first column, write about how people lived long ago.
Write what you want to know in the middle column. In the last column, write what you learned.



K- What I Know W- What I Want to Know L- What I Learned



Copyright © 2019 Pearson Education, Inc.

# **Grammar and Writing**

Simple Past Tense: nego...

Use the **past tense** to talk about events that and in the past.

Add **-ed** to the main verb to form the past tense.

Use did not or didn't + the base form of the verb to form the negative past tense.

#### Choose a word from the box to complete the sentence. Write the past tense of the verb.

- I. Mom <u>walked</u> to the store.
- 2. Dad \_\_\_\_\_ dinner last night.
- **3.** We \_\_\_\_\_ to music.
- 4. My friends \_\_\_\_\_ soccer over the weekend.
- 5. Marcus \_\_\_\_\_ at my joke.
- **6.** I \_\_\_\_\_\_ to read last year.

laugh

walk

cook

listen

learn

O,	Write Write four sentences about things you did and didn't do yesterday.		
6			
	Example: I walked to school yesterday. I didn't cook dinner yesterday.		

**Sight Words** 

near

sure

good

other

tasty

treat

**Story Words** 

Name	Date

# Vocabulary

- A. Write the word that matches the clue.
- I. opposite of bad \_\_\_\_\_
- **2.** not this one \_\_\_\_\_
- 3. opposite of far \_\_\_\_\_
- **4.** you have no doubt
- B. Write the word that completes each sentence.

**5.** Ice cream is a special \_

- each sentence. waffle
- 6. A \_\_\_\_\_ cone holds a lot of ice cream.
- 7. Berries make a \_\_\_\_\_ dessert.

# **Phonics**

A. Circle the words with the long *e* sound.

Ice cream is a cold and sweet treat.



B. Draw a line to the word that names the picture.

ı.



sleep

2.



read

3.



peach

4.



meat

5.



leaf



Name	Date

# Think It Over



Reread to tell about the sic.,

A big fair was held in 1904. The sun was bright

'bo clear, blue sky. A lot of kids and


The were hot. adults came to play and have fun. They were hot. They are a lot of ice cream.

- A. Answer the questions.
- I. Why were the people hot?

2. Why do you think people like to eat ice cream?

3. Draw a picture of a fair.

B. Write words that tell about ice cream.



Name	Date

# **Grammar and Writing**

Past Be

Use the past forms of **be** to talk about the past.

Use *was* with *I, he, she,* and *it.* 

Use were with you, we, and they.

Use was not or were not for negative sentences.

#### Write was or were to complete the sentence.

- I. Our lunch \_\_\_\_\_ good.
- 2. The dog \_\_\_\_hurt.
- 3. Mom and Dad \_\_\_\_\_happy.
- 4. The music \_\_\_\_\_ loud.
- 5. The pool water \_\_\_\_\_ cold.
- **6.** The cookies \_\_\_\_\_ good.

#### Write

Write four sentences about the picture. Use was, were, wasn't, and weren't.

<b>Example:</b>	The day wo	as warm.	
	6		
		9,	 
		6	



Copyright © 2019 Pearson Education, Inc.

Name \_\_\_\_\_ Date \_\_\_\_

# Vocabulary

- A. Write the letters in the correct order to make a word.
- I. m s e a \_\_\_\_\_
- **2.** manlai \_\_\_\_\_
- 3. othuc ....\_\_\_\_
- B. Draw a line to match each word with its clue.
- **4.** outdoors **a.** This is to keep safe from danger.
- 5. legacyb. This is not in a building.
- 6. scientistc. This is something handed down to others.
- **7.** protect **d.** This is someone who works in science.

Story Words
scientist
outdoors
legacy
protect



- A. Circle the words with the long *i* or the soft *g* sound.
- I. The lights are bright tonight.
- 2. Sam flies his kite at the beach.
- 3. I wrote nine sentences on the page.
- 4. My sister sang the song on a stage.
- 5. Jim has a very nice smile.
- B. Complete the word that names the picture.

6.



n \_\_\_\_\_ t

7.



sl \_\_\_\_ de

8.



sk \_\_\_\_

9.



\_\_\_\_ ie



Name _	Date

# Think It Over

Read to tell about the story.

Today, Jane Goodall's legacy lives on. Scientists

and continue her work. They work to protect animals. They also work to protect the outdoors, where animals live. And we can all enjoy her many books!

#### A. Answer the questions.

١.	How do scientists continue Goodall's work?
2.	What can everyone enjoy?

B. Think about Jane Goodall's life. Number the events from I-4 to show the order that they happened.

She met Dr. Louis Leakey.

She studied chimpanzees.

She sailed on a ship to Africa.

She had a dream to study animals in Africa.



Name	Date

# **Grammar and Writing**

Past Tense: Irregular verbs. The past form

Partial verbs varies.

Use did not or didn't + the base form of the verb to form the negative past tense of irregular verbs.

Complete the sentences with the base form of the verb or the past tense form of the verb.

- I. Last summer, I \_\_\_\_\_ (go) to visit my grandmother.
- 2. We \_\_\_\_\_ (eat) waffles with fruit for breakfast.
- 3. I didn't \_\_\_\_\_ (go) to school because it was summertime.
- 4. My cousin \_\_\_\_\_ (come) to visit my grandmother, too.

### Unit 4

<b>5.</b>	visited the beach.	(sleep) late and
6.		$\_$ (see) fish at the beach.
7.	We didn't the beach.	(see) any ships at
W	rite	
		s about Jane Goodall's life. tions to help you: How old
wa me		ailed to Africa? Who did she It animals did she study?
wa me	eet in Africa? Wha	t animals did she study?
wa me	eet in Africa? Wha	*
wa me	eet in Africa? Wha	at animals did she study?

Name _	Date

## Review

Answer the questions after reading Unit 4. Go back and reread if you need help.

**L.** Circle all the words with the long *a* sound.

Then she put it in the mail. A letter may take days to get to a friend.

- 2. What couldn't be done in the past? Circle the letter of the correct answer.
  - a. play chess

- c. send an email
- **b.** travel to another city
- d wash clothes
- 3. Circle all the words with the long e sound.

We eat ice cream when we go to the beach.

- **4.** In *Ice Cream Cones*, what did the ice cream man run out of? Circle the letter of the correct answer.
  - a. dishes

c. ice cream

**b.** cones

d. spoons

5.	Why do you think kids still eat ice cream today?
2	
6.	How did Jane Goodall get close to chimpanzees?
	Circle the letter of the correct answer.
	a. She acted like a chimpanzee.
	<b>b.</b> She sat in a tree.
	c. She ate the same food as the chimpanzees.
	d. All of the above.
7.	Do you think Jane Goodall's dreams came true?
	Why or why not?
	tion, In
	Pearson Education, Inc
	- Land Control of the
	Copyright © 20
	ి

# Writing Workshop: Write a Story

Write a story about something that happened a long time ago. It can be a true story or one that you make up.

I. Prewrite Plan your story. Use the chart to help.

Who is in the story? Write the names of the characters.

Where does it happen? Write the time and the place.



What problem does the main character have?

How is the problem solved?



- 3. Revise Read your draft. Do the sentences tell about the story? Try to write better sentences.
- **4. Edit** Use the Editing Checklist on page 232 of your book to check your work. Correct your writing.
- **5. Publish** Make a clean copy of your story on a sheet of paper. Share it with the class.

# **Fluency**

A. Take turns reading the sentences aloud with a partner. Use your finger to follow the words.

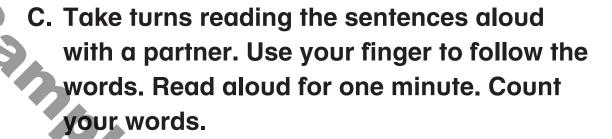
I got an email from my sister today.

The last leaf fell from the tree.

I like to bake apple cake.

B. Read the sentences in Part A again. Choose one of the sentences. Draw a picture.

#### Unit 4



#### D. Read to your teacher, friends, or family.

Ice Cream Cones tells how a tasty treat we	9
love to eat came to be. At a big fair on a hot	22
day in 1904, a man ran out of dishes to put	33
his scoops of ice cream in. He still had lots	43
of ice cream to sell. A waffle man helped	52
him make cone shapes for the ice cream.	60

Copyright © 2019 Pearson Education, Inc.

Name \_\_\_\_\_ Date \_\_\_\_

# **Learning Checklist** Word Study and Phonics

- Multiple-Meaning Words
  - Long a; ch, th
  - □ Long *e*
  - $\square$  Long *i*, soft *g*

## **Reading Strategies**

- ☐ Draw Conclusions
- □ Summarize
- ☐ Ask Questions

#### Grammar

- ☐ Simple Past Tense: Regular Verbs
- ☐ Past Be
- ☐ Past Tense: Irregular Verbs

#### Writing

- ☐ Write about your day.
- ☐ Tell about your weekend.
- ☐ Tell about the life of someone in your family.
- ☐ Writing Workshop: Write a Story

# Listening and Speaking

☐ Skit

Sample Marerial © Rearson 2023