

A Letter from Halifax

Amber writes to her gran to tell her all about her trip to Halifax.

Consolidation ai, ee, oa, oo (long), oo (short), ar, ur, ow, ear, air, er

Tricky words there, when, were, little, one, out, some, what, come, said, Edmonton





www.pearsoncanadaschool.com ISBN 978-0-13-797560-0

A lefter from Halfax

Written by Marie Hardy Illustrated by Andy Rowland



141

Before and during reading

1 Say the sounds

ai	ee	oa	oo (long)
ar	ur	ow	oo (short)
ear	air	er	

2 Blend the sounds

dear	Gran	Sask/a/toon	
how street		traff/ic	
steep	boots	spot/ted	
green crowd		clap/ping	
dark crunch		Hal/i/fax	

B Read the tricky words

there	when	were	little
one	out	some	said
what	come	Edmonton	

Point out the tricky part of the word (i.e., the "ai" in "said" sounds like /e/ and the "ou" in "out" sounds like /ow/) and then blend the rest.

Comprehension

Ask children to read the title. Ask them if they've heard of Halifax. If necessary, tell them that Halifax is a city in the province of Nova Scotia.

Point out that the title is *A Letter* from Halifax. Talk about who the letter might be from and who they might be sending it to.

Vocabulary check

Check that children understand the meaning of the following words: steep, chanted, apartment, driftwood.

Reading the book

- Listen to children reading the book. Ask them to say the sounds and blend them in order to read words they do not recognize immediately.
- On page 5, talk to the children about the word "fort" and discuss its meaning. Look back to the picture on page 2 to see a wider view of the fort.
- On page 10, make sure children understand that the family in the book is staying in a holiday apartment during their visit to Halifax.

Blending words with adjacent consonants? g-r > gr-a-n > gran or s-t-r > str-ee-t> street



After reading

Comprehension

- Have you ever been to Halifax? What did you see there? (If not, have you been to another city? What was it like?)
- Can you remember some of the things Amber did during her weekend in Halifax?
- Flip back through the book and talk about some of the sounds Amber would have heard in each scene.
- How do you think Amber felt at the end of her weekend? Why?

Remember to prompt and praise!

Follow up

Speedy reading

Return to the words on the inside front cover (sections 2 and 3) and check children can sound out and blend these words confidently. Ask them to practise blending them until they can read them quickly.

Segmenting for spelling

Practise this spelling routine using the words in section 2.

- Say the word in a sentence, then on its own and ask the children to repeat it.
- Children say the sounds all through the word (segment) and either write a dash or hold up a finger for each sound.
- Children select magnetic letters or write down the grapheme for each sound, saying the sound quietly as they do so.
- Model the spelling by saying each sound as you write the word for the children to see.
- Children give themselves a check mark for each grapheme in the correct place.

Pearson Canada Inc., Toronto, Ontario.

editorialfeedback@pearsoned.com

© Pearson Canada Inc. First published by Pearson UK, 80 Strand, London, WC2R 0RL, © 2021

This edition published 2024 by Pearson Canada

Printed in Canada. The publication is protected by copyright, and permission should be obtained from the publisher prior to any prohibited reproduction, storage in a retrieval system, or transmission in any form or by any means, electronic, mechanical, photocopying, recording, or otherwise. For information regarding permissions, request forms, and the appropriate contacts, please visit the Pearson Canada Inc. Rights and Permissions Department: https://www.pearson. com/ca/en/contact-us/permissions.html.

Distributed in Canada by Pearson Canada Inc.

Authorized adaptation from Bug Club Phonics © 2021, Pearson Education Limited, UK. Used by permission. All Rights Reserved.

Pearson Canada Inc and Pearson Trademarks are exclusive trademarks owned by Pearson or its affiliates in Canada and/or other countries.

Unless otherwise indicated herein, any third party trademarks that may appear in this work are the property of their respective owners and any references to third party trademarks, logos or other trade dress are for demonstrative or descriptive purposes only.

Image/Visual Credits

Typeset and produced by QBS Learning Written by Marie Hardy

Original illustrations Pearson Education Limited 2021 Illustrated by Andy Rowland

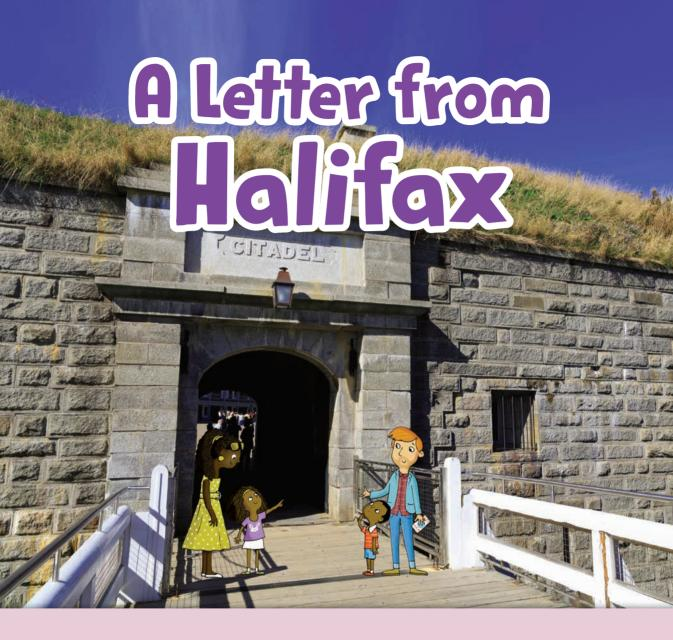
123RF: MediaWorldImages 6, Thananit Suntiviriyanon 10, Federicofato 15; Alamy Stock Photo: Richard Curmins Front Cover, 1, 5, 16, Island Images 2r, 13, Richard Faragher 4, Lee Brown 7; Getty Images: Georgeclerk/iStock/Getty Images Plus 3, PC Photography/ iStock/Getty Images Plus II, Magone/iStock/Getty Images Plus Back Cover, 14; Shutterstock: Wandering views Back Cover, 12, Russ Heinl 21, Marc Bruxelle 2b; Other: Trevor MacMillan/HFX Wanderers FC 8, 9.

(Key: b-bottom c-centre l-left r-right t-top)


Print ISBN 9780137975600

12024





Written by Marie Hardy Illustrated by Andy Rowland



Dear Gran, How are you?



This week we visited Halifax. We went on the train. It was fun!



Cam and I held hands to cross the street. There was lots of traffic.



We went up a steep hill to see the fort.



When we were shopping, we spotted a band singing in the street. We had fun clapping to the drum.



Cam got a little green lunch box and I got some boots.



We went to see Halifax against Edmonton. The men ran fast on the green grass.



The crowd sang and chanted. I felt sad when it ended.




When it got dark, we went back to the apartment.



Cam slept on the top bunk. I slept on the bottom one.



We went out on a boat and the air felt fresh.



We spotted some driftwood and big rocks on the sand.



Then we sat down for a snack. I had chips and milk. Crunch! Gulp!



Some of Cam's sandwich fell to the sand. A gull took the crust!



What a thrilling weekend! We said you must come on the next trip. Hugs and kisses from Amber, Cam, Mom, and Dad.